

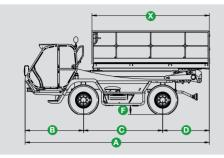
PROVISIONAL DATASHEET [BAUMA10]



MERLO

Street In

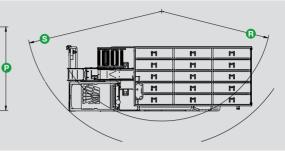
BUILDING WITH CONFIDENCE.



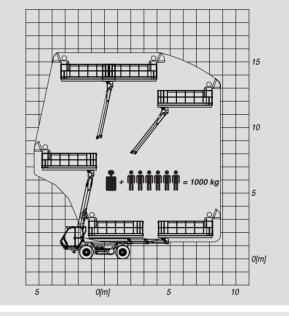
Integrated design of all components leads to incomparable compactness of the MPR 15. The ease of handling and precise positioning, together with a lively engine, give exceptional manoeuvrability.

A (mm)	6300
B (mm)	2000
C (mm)	2760
D (mm)	1540
F (mm)	320
H (mm)	2240
M (mm)	995
P (mm)	2920
P (mm) R (mm)	2920 3800
· · · /	
R (mm)	3800
R (mm) S (mm)	3800 4750

0 M



The Platform MPR 15 can drive upon the roads with complete autonomy at up to 40 kph (where national regulations permit), driven from a fully furnished operator's cab. Once upon a worksite, control is transferred to the basket also with the boom raised at up to full working height.



10800
1000
15.6
8.800
1000
550
11
40

